Welcome guide for international PhD students and researchers

N REE BAR





## Contents

### WELCOME TO UNIVERSITE PARIS-SACLAY

**Timeline** P 03

**Université Paris-Saclay** P 05-07

Support schemes for international PhD students and researchers P 08

PhD studies P 09

An exceptional research environment P 10-11

**Your contacts at Université Paris-Saclay** P 12-14

**University libraries** P 15

### MOVING TO FRANCE

Visa and residence permits (except for Algerian nationals) P 18-20

Visa and residence permits (Algerian nationals) P 22-24

Accommodation P 26-27 **Healthcare** P 28-29

**Public liability and housing insurance** P 30

**Telephone and internet** P 32

**Banking** P 33

Schooling and childcare P 34-35

**Taxes** P 36-37

**Check list - what to pack** P 38

### LIVING IN FRANCE

**Budget and cost of living** P 41

**Transportation** P 42-43

Integration in France and at Université Paris-Saclay P 44-45

**Tourism, culture and sport** P 46-47

**Essential mobile apps** P 48

## Timeline



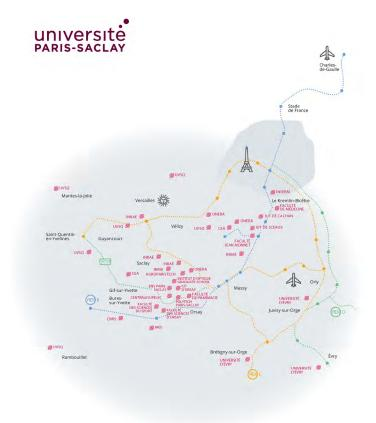


# Université Paris-Saclay

### ABOUT UNIVERSITÉ PARIS-SACLAY

Université Paris-Saclay was born from the shared ambition of French universities, grandes écoles and national research organisations. As a leading university in Europe and the world, it covers the fields of science and engineering, life sciences and health, and humanities and social sciences. The university's science policy closely intertwines research and innovation, incorporating both basic and applied science to tackle major societal challenges.

Université Paris-Saclay offers a varied range of undergraduate to doctorate level degrees, including programmes with its grandes écoles, all of which are focused on achieving student success and employability. The university prepares students for an ever-changing world where the ability to think critically, remain agile and renew one's skills are crucial. Université Paris-Saclay also offers a comprehensive range of lifelong learning courses.



Located to the south of Paris, the university extends across a vast and rich local area. Its location strengthens both its international visibility and its close ties with its socioeconomic partners (major companies, SMEs, start-ups, local authorities, charities).

Université Paris-Saclay also appears in the world's Top 20 universities according to the Academic Ranking of World Universities 2022. The ranking assesses the world's most productive research universities and is published annually by Shanghai Jiao Tong University. Université Paris-Saclay is ranked as France's top university and the world's leading university for Mathematics. • 5 teaching and research faculties: Law-Economics-Management, Medicine, Pharmacy, Science, Sports Sciences • 3 technical university institutes (IUT): Cachan IUT, Orsay IUT, Sceaux IUT

• 1 university engineering school: Polytech Paris-Saclay

• **4 Grandes écoles:** CentraleSupélec, AgroParisTech, Ecole Normale Supérieure Paris-Saclay, Institut d'Optique Graduate School

• **2 associate institutions:** Université de Versailles Saint-Quentin-en-Yvelines (UVSQ), Université d'Evry

Together, the university's faculties and institutions offer a comprehensive and varied range of Undergraduate, Master's and PhD programmes, built firmly on cutting-edge research. The university embraces an international outlook, and is a member of the European university alliance, EUGLOH.

### **17 GRADUATE SCHOOLS AND AN INSTITUTE FOR SCIENCES OF THE LIGHT**

The university's Graduate Schools and Institute cover three broad sectors: Science and Engineering, Life Sciences and Health, Human & Social Sciences. These coordinated sets of Master's degrees, study and research programmes, and doctoral schools bring together teams that each work on a particular well-defined subject, discipline or mission.





# Support schemes for international PhD students and researchers

## Planning your departure

### **GET YOUR ROADMAP**

Thanks to our **Online Welcome Desk** app, get personalised information and a step-by-step schedule showing you all the steps to take before your arrival and over your first days in France.

Also, take a look at the **<u>the campus map</u>** on the app to find nearby places of interest in connection with health, culture, accommodation, services, places to eat, etc.

### JOIN THE BUDDY PROGRAMME AND FIND A MENTOR

This international mentoring programme enables international students to be supported and guided as they adjust to their new home by a resident Master's or PhD student. The two students will get to know each other during outings and cultural, sporting and social activities organised by Université Paris-Saclay.

**<u>Register before your arrival</u>** to be put in touch with a mentor.

## Upon arrival

## FIND SUPPORT FOR YOUR ADMINISTRATIVE PROCEDURES.

Once you have arrived, the GATE '<u>Guichet d'accueil des</u> <u>Talents Etrangers'</u> (Welcome Desk for International Talents) enables international students and scientists to benefit from support upon arrival thanks to professionals from partner organisations (the Science Accueil association, the Palaiseau sub-prefecture, CPAM - national healthcare agency, CAF family allowance office, RATP - Parisian transport organisation network, and the Employment Office).

The international welcome team at Université Paris-Saclay offers a variety of services and documentation to welcome students and researchers in the best possible way.

To help you settle in, you will find a wide variety of information and resources on the **Welcoming international visitors** page.

P 8

# Your contacts at Université Paris-Saclay



| My first point of guidance and he                                       |   | The lab adr           | ninistrator   |
|---|---|-----------------------|---|
| l am a PhD<br>student and<br>l have a few<br>questions<br>about         | my research project, my<br>laboratory, the Doctoral<br>school I belong to   |                       | My PhD<br>supervisor  |
|   | my acceptance and<br>registration for a PhD, the<br>steps I must complete<br>on ADUM, my PhD<br>supervision, my defence,<br>my PhD training |                       | My doctoral<br>school   |
|   | the Doctoral school I<br>belong to, the training<br>courses, the PhD<br>assignments, the<br>Graduation Ceremony,<br>Université Paris-Saclay |                       | The doctoral<br>college (Maison<br>du doctorat)                         |
| I have question<br>my employmen<br>social security, r<br>residence perm | t contract,<br>renewing my  | departmen<br>employme | sources (HR)<br>t in charge of my<br>nt contract; as<br>y my laboratory |

### The list of Human Resources services

• Faculty of Sciences - Université Paris Saclay Resident Permit:

- convention-accueil.sciences@universite-paris-saclay.fr
- Faculty of Pharmacy Université Paris Saclay
- convention-accueil.pharmacie@universite-paris-saclay.fr
- Faculty of Medicine Université Paris-Saclay

convention-accueil.medecine@universite-paris-saclay.fr Faculty of Law, Economics, Management (DEM), Faculty of Sport Science (STAPS) and the Jean d'Alembert fellowship program.

**Employment contract, host agreement, reading a pay slip:** gi-enseignants.drh@universite-paris-saclay.fr

In addition to the contact persons mentioned above, in some institutions and organisations, you can call upon the following services dedicated to PhD students and international researchers: • International Welcome Desk – Department for International and

European Affairs, Université Paris-Saclay

international.welcomedesk @universite-paris-saclay.fr

Université Versailles Saint-Quentin-en-Yvelines

Service Formation et Ecoles Doctorales (Education and Doctoral Schools Service): direction.recherche@uvsq.fr

CentraleSupélec:

Cellule internationale -Direction de la Recherche (International Unit - Research Department):

- cellule.internationale@centralesupelec.fr
- ENS Paris-Saclay:

International Relations Office

ri-incoming@ens-paris-saclay.fr

- CEA PARIS SACLAY:
- AissatouDjoumo.DIALLO@cea.fr

• Institut d'Optique Graduate School: Human Resources Office

ressources.humaines@institutoptique.fr

• INRIA:

Research team assistant: aer-saclay@inria.fr Human Resources Office: srh-saclay@inria.fr

• INRAE:

INRAE, Centre Ile-de-France – Versailles-Grignon : personnel-idf-vg-hdf@inrae.fr

## An exceptional research environment

Strengthened by its members and laboratories, research at Université Paris-Saclay is part of a vibrant network focused on major fields, including basic research, applied sciences and industrial relevance.

# A collective and regional vision

### **UNIVERSITÉ PARIS-SACLAY IS SUPPORTED BY:**

• the very strong presence of French national research organisations

• the accessibility to numerous state-of-the-art scientific facilities and platforms

• The high concentration of industrial research and development centres in the area

The challenge facing the university consists in building a collective research policy, combining long-term support for basic research and the ability to respond to societal challenges through the use of multidisciplinary approaches. In addition, the university shares both a territory and a common vision with the R&D centres of large French and international industrial groups, SMEs and a very strong network of incubators, start-ups and fablabs. Paris-Saclay has been a research ecosystem for over 60 years, a flagship project for France and one of the eight most prominent innovation clusters in the world.

### Six goals for research at Université Paris-Saclay


- 1. Reinforce existing disciplinary strengths
- 2. Promote a cross-disciplinary approach between all teams at Université Paris-Saclay
- 3. Carry out basic research over a broad spectrum
- 4. Foster the emergence of new topics
- 5. Facilitate and support application developments resulting from research
- 6. Ensure exposure and recognition among peers and society

## Three key areas of research and a focus on societal challenges

Université Paris-Saclay has a long tradition of research in three key areas:

- Science and engineering
- Life sciences
- Social sciences and humanities

Covering a broad range of disciplines strongly backed by research, the university works at the forefront of science, supported by the most effective methods and equipment, interacting with international networks and providing young researchers with the best possible education. In light of the key challenges facing the world in the decades to come, the university must be able to base policies on research and its developments and innovations. As a result, research at Université Paris-Saclay strives to meet eight key societal challenges:



Aerospace and Aeronautics Industrial Renewal

#### **RESEARCH LABORATORIES**

Most of the 275 laboratories at Université Paris-Saclay involve one or more of the entities of Université Paris-Saclay (constituent faculties and institutes, component institutions, associate institutions, research organisations). The entities involved in a laboratory set out its scientific orientation, appoint its director and provide it with premises and human resources (academics, engineers and technicians, administrative staff) as well as financial resources.

#### www.universite-paris-saclay.fr/laboratoires

## SCIENTIFIC AND TECHNOLOGICAL SKILLS AND EXPERTISE

The Plug in labs portal of Université Paris-Saclay lists the skills, expertise and equipment of research laboratories and technology platforms for all areas of research at Université Paris-Saclay.

a 0 0 σΟο

σΠα

www.pluginlabs-universiteparissaclay.fr

### Plug in labs

## **Planning your departure**

### **DEVELOPING YOUR RESEARCH PROJECT**

In order to plan for a research stay in a laboratory at Université Paris-Saclay, you must first contact the researchers in the laboratory you are interested in to develop your research project.

### **TERMS AND PROCEDURES OF A HOST LABORATORY**

It is absolutely essential that, before your departure, you contact the director and the administrator of your host laboratory so they know your date of arrival and so that they can explain to you the practical arrangements and procedures you need to follow to join the laboratory. These can change from one laboratory to the next.

## **Upon** arrival

The scientific manager of your research project, as well as the lab director and administrator, will help you settle in the lab, as well as with the administrative procedures.

Each lab has internal regulations, which specify:

- the organisation and management of the laboratory
- rules regarding use of the premises and equipment
- rules regarding health and safety at work
- rules regarding the security of information and information systems, and the protection of personal data

• protection measures covering the results of the lab research and its scientific and technical potential

### At the end of your stay

## You must respect the rules set out by the lab in relation to loan of equipment, samples and data collected, etc.

At the end of your stay, you must continue to respect the rules concerning the use of results from your research carried out within the lab.

## PhD studies

A doctoral degree (PhD) is training through and for research, over a period of three years, enabling students to develop high-level skills and knowledge. It is recognised with the award of a national doctoral degree, which confers the status of doctor (PhD) – the most internationally-recognised university qualification.

## A PhD at Université Paris-Saclay

• Research work is led in **a research unit**, **also known as a lab**, under the management of a PhD supervisor and possibly a co-supervisor and co-advisors.

### • Each PhD supervisor is a member of a Doctoral School

(https://www.universite-paris-saclay.fr/ecoles-doctorales), which provides doctoral training in close connection with labs and research teams. The Doctoral Schools are connected to one or more **Graduate School(s)** depending on their research area.

• **The Maison du Doctorat** (Doctoral College) implements cross-disciplinary measures to support Doctoral College students and supervisors: alongside their research activity, PhD students benefit from complementary scientific and cross-disciplinary training to develop specific skills during their PhD: **PhD training courses** 

• At the end of their research, PhD students write a PhD thesis and defend their work to a panel in order to obtain their doctoral degree.

Université Paris-Saclay has about 4,500 PhD students, more than 30% of whom are of foreign nationality, and nearly 1,000 PhD students graduate per year. Over 90% PhD graduates from Université Paris-Saclay are employed three years after their thesis, and more than half are in permanent employment. They are equally divided between the public and private sectors.

### **BECOMING A PHD GRADUATE**

You must hold a Master's degree, or a degree of a similar standard, to be able to complete a PhD.

All details are available on the Université Paris-Saclay website: https://www.universite-paris-saclay.fr/en/research/doctorate/ registration-and-re-registration

Research subjects are published by PhD supervisors and can be jointly developed with them. They are published on different websites - the university website as well as:

#### https://www.adum.fr/psaclay/pt

Students can also find out about opportunities via the following link: https://doctorat.campusfrance.org/phd/offers As far as funding options are concerned, you can find out

what is available via the website:

https://www.universite-paris-saclay.fr/en/admission/doctorateand-habilitation-supervise-research-hdr-french

Or on the following websites:

http://financements.andes.asso.fr/ and on the Campus France website: CampusBourses - v1.3.6 (campusfrance.org)

We strongly encourage you to contact your future PhD supervisor as early as possible in order to discuss your research project, but also to find out about your new working environment. You can also contact current PhD students and / or former PhD students from the lab you are going to join so they can provide you with useful information.



### **DOCTORAL STUDENT STATUS**

#### Student status

Upon registration, you will receive a student card, which gives access to University libraries and to CROUS facilities (Regional Centres for University and School Institutions), as well as a certificate of attendance at a higher education institution.

## • Depending on your funding, employee status or scholarship holder

Your employer will draw up an employment contract upon your arrival.

You will benefit from the same academic advantages as PhD students with student status. For scholarship holders, a research residence agreement will be drawn up if the funding is equal to the minimum authorised threshold of  $\in$ 1,690 net per month for obtaining a researcher talent passport visa prior to arrival. (Please see the 'visa and residence permits' section) All PhD students must be funded for the entirety of their thesis work. The funding may come from different places and the thesis advisor will work with students to find this funding.

### Main sources of funding:

• Doctoral contracts, after completing competitive exams at Doctoral Schools, or funding from universities or research institutes

• Private sector PhD contracts from institutes or companies, for example in the framework of a CIFRE agreement (Convention industrielle de formation par la recherche), a thesis in partnership with a private company which employs the PhD student and an academic host team.

• The PhD student is employed by a company that authorises him or her to spend between 50 and 100% of their time on their research project (Registration in FTLV, lifelong learning).

• Scholarships from the Ministry of Foreign Affairs or from foreign institutions (scholarship status does not lead to a contract of employment, but a research residence agreement can be established).

### International joint supervision:

**International joint supervision** is an international exchange system which allows a PhD student enrolled in two institutions (Université Paris-Saclay and an institution abroad) to obtain a PhD from the two partner countries following a single defence. The PhD student must must spend a minimum of 12 months in each institution. The joint supervision requires a joint-supervision agreement to be set up between the two institutions which outlines the administrative, academic and financial arrangements. This arrangement allows for the mutual recognition of the activity carried out in both institutions by the two research teams.

Contact: cotutelles.internationales@universite-paris-saclay.fr

## **Planning your departure**

### **PRE-REGISTRATION FOR A PHD**

Once your application has been accepted by the Doctoral School, you can proceed with your pre-registration on the ADUM portal - the registration platform for doctoral students. Please contact your Doctoral School to find out about the registration process:

https://www.universite-paris-saclay.fr/ecoles-doctorales.

### You can see the information about registration here: https://www.universite-paris-saclay.fr/en/admission/ doctorate-and-habilitation-supervise-research-hdrfrench

At the time of registration, your file must comprise several documents. The list of documents will be communicated to you by your doctoral school.

You should also take the following steps as soon as possible: • Search for accommodation as you will need a postal address (see 'Accommodation' section)

• Contact the CPAM - Caisse Primaire d'Assurance Maladie (national healthcare agency) to join the social security system (**see 'Healthcare' section**)

• Ask for a public liability insurance certificate (see 'Insurance' section)

• Open a bank account to pay registration fees and the CVEC (Student and Campus Life Contribution)

• Prepare a copy of your Master's degree or equivalent (translation into English if necessary)

• For an international joint supervision, you must have a copy of the agreement signed or in the process of being signed and a research residence agreement.

### **Upon arrival**

### **COMPLETE YOUR REGISTRATION**

As soon as you arrive, you should complete your registration online on the ADUM platform.

• You will have to pay the registration fee and the CVEC (Student and Campus Life Contribution). Payment of the registration fee is made online by credit card - please note only Visa cards are accepted. If you are under joint supervision, payment of the registration fees is made according to the breakdown specified in the wording of your agreement.

When you register:

You must read and accept <u>The PhD Student Charter</u>

• You must read and sign the internal regulations of the University and the Doctoral School

• You must complete and accept, with your PhD supervisor, the individual training agreement

Find all the information about registration and preregistration for PhDs **by clicking here**.

<u>Your Doctoral Schoo</u>l will support you with the registration process.

# During the course of your PhD

• **Re-registration** (by dispensation from the 4th year onwards) with payment of the registration fee is required each academic year. Please note that each registration is valid from September 1st to August 31st and not for shorter periods.

• A review of the PhD is carried out by the individual PhD monitoring committee, which must meet every year.

• **Training sessions** must be completed by doctoral students throughout the three years of the PhD course. These are planned with the PhD supervisor and the doctoral school.

• Additional research assignments: Additional assignments not related to research are offered to PhD students with a public or private sector PhD contract, as well as to scholarship holders with a research residence agreement. These additional assignments enable the acquisition of skills in teaching, science outreach, research promotion or expertise. You can find further information about the various types of assignments available here: https://www.universite-paris-saclay.fr/recherche/doctorat-et-hdr/missions-doctorales.

Information resources and University libraries (BU)

• **The defence** prepared by a PhD student at the end of their work: https://www.universite-paris-saclay.fr/en/ recherche/doctorat-et-hdr/phd-defense

# At the end of your stay

• **Graduation Ceremony:** you will be invited to a Graduation Ceremony the year after you have defended your PhD thesis

• **Surveys:** we will regularly keep in touch with you through surveys

• Alumni: you will be invited to join the Université Paris-Saclay alumni association for doctors

• **Preparation of the post-thesis period:** skills booklet, employability



# University libraries

The network of libraries and resource centres at Université Paris-Saclay can be found in covers over 30 locations on all campuses. They offer extensive opening hours (from Monday to Sunday and in the evenings).

Each centre collections which are relevant to their target audiences and provide a common set of services: free registration, loan of 25 documents for 60 days (+ 28 days extension of the loan). Find your library: https://www.universiteparis-saclay.fr/vie-de-campus/ bibliotheques

## Terminology

**PEB :** Prêt Entre Bibliothèques (Inter-Library Loan Service) **HAL :** Hyper Article en Ligne: national open

# Our documentary and digital resources

From registration or the first day of the contract, students and staff should activate their IT account in order to access WiFi and the various digital services offered by Université Paris-Saclay (connection to computer equipment, access to electronic resources, distance-learning platforms, etc.).

## There are several ways of accessing resources online (articles, e-books, data, etc.) in all languages:

• Do a keyword search on the **Focus** directory. The most relevant results will give you access to available online and paper documentation

• Find out about all available databases on the **library websites** 

• Download the <u>Library Access</u> browser extension which gives you direct access to the documentation

You can also access French and international press online via the **Europresse** database.

Some libraries offer collections on everyday culture: French novels, manga, comics and even tourist guides.

If you need a document which you cannot find in either paper or electronic format, you can request it from another French or foreign library via the PEB (Prêt Entre Bibliothèques – Inter-Library Loan Service) or suggest purchasing it directly on our catalogue.

Training sessions are also regularly offered to learn how to carry out research using online resources or other tools (reference management tool, specialist scientific database, submission platform for articles in Open Access, etc.).

Ask any questions you may have to the librarians at the library reception desk or via bib.univ@universite-paris-saclay.fr

## **Open Science**

The libraries can support you in the publication of your papers and data in open access.

Presentations on the challenges of open science as well as services – help in drafting a data management plan, digital identity management, support in submitting your publications in the HAL national open archive platform, etc. – are provided by your librarians.

To find out more, go to: https://www.universite-paris-saclay.fr/recherche/science-ouverte

To receive personalised support contact us viascience.ouverte@universite-paris-saclay.fr

# 

# Visa and residence permits

**Except for Algerian nationals** 

## Planning your departure

### **PREPARING YOUR APPLICATION:**

To find out which procedures apply to you, log on to the Université Paris-Saclay's «Online Welcome Desk» application and receive your personalised guide to preparing for your stay in France.

https://internationalsupport.universite-paris-saclay.fr/

• Official website for your visa application for France:

https://france-visas.gouv.fr

The main procedures for you and your family:

https://www.service-public.fr/particuliers/vosdroits/N19804

### **SPECIFIC VISAS**

### Researcher-Talent passport visa

• You are a PhD student or a researcher and you have an employment contract in France or you are a visiting researcher but remain employed by your home university.

• You are a PhD student with a grant enrolled in a higher education institution in France and have funding equal to or above the minimum threshold of €1,690.00 per month.

• You are a researcher or a PhD student with a grant not enrolled in a higher education institution in France with funding above or equal to €1,690.00 net per month. Your host institution will issue you with a hosting agreement (Cerfa) as well as a research residence agreement. The hosting agreement (Cerfa) will be presented when you apply for your researcher talent passport visa.

In all cases, your application for a visa "passport talent chercheur" must be submitted to the consular authorities in your country of origin on presentation of your hosting agreement issued by your host institution if it is accredited.

## Long Stay Visa serving as a Residence Permit under the 'Student' status (VLS-TS)

• You are a PhD student enrolled in a higher education institution with a grant below the minimum authorised threshold of €1,690.00 net per month.

### You are a PhD student on own resources

**Residence permit ('Student - mobility programme' or 'Researcher'** • You are a PhD student or researcher on a mobility programme in a member country of the European Union. You should contact your host establishment in France to find out whether you are exempt from the visa requirement (see "Your contacts" sheet).

### **Tourist and trainee visas**

• They cannot be extended or changed to another type of visa. If you wish to extend your stay in France or start a thesis, you will have to return to your country of residence/origin to reapply for the appropriate type of visa.

### - PLEASE NOTE

The amount of funding allowed for a talent passport visa application is subject to change. Contact your employer to find out the minimum requirements allowed in order to be eligible to apply for a researcher talent passport visa. Please remember that you can check the monthly remuneration figure on the Légifrance website

https://www.legifrance.gouv.fr/loda/id/ JORFTEXT000033076467/

### **Upon arrival**

• If you have a short-stay visa (less than 3 months)-(Type C): you do not have to take any further action

•If you have a Long Stay Visa (VLS) with a 'Student' (Type D): you must apply online for a 'Student' residence permit on the ANEF\* website https://administration-etrangers-en-france.interieur.gouv.fr/

See the **<u>Campus France tutorial</u>** for help with online application.

• If you hold a long stay visa with a 'Student' residence permit (VLS-TS) (Type D): within three months of your arrival in France, you must validate your visa on the ANEF website.

Make sure you keep your login details for the platform. you will need them to follow up your application, and if you need to renew your residence permit. please note that at this stage on ANEF it is not possible to change your login details if you lose them.

• If you hold a 'Passeport-Talent Chercheur VLS' visa (Researcher-Talent Passport long stay visa): you must apply online for a 'Passeport-Talent Chercheur' residence permit within two months of your arrival on the <u>ANEF</u> website.

• If you hold a Long Stay Visa (VLS) serving as a Residence Permit under the 'Researcher' status (VLS-TS): within three months of your arrival in France, you must validate your visa on the <u>ANEF</u> website.

### PLEASE NOTE •

With some exceptions, a fee is charged when applying for a residence permit. Before your final appointment at the Prefecture to collect your residence permit, you will have to buy a fiscal stamp\* and present proof of payment. A French mobile phone number is required by the prefecture for any residence permit application.

## **During your stay**

### **RENEWING YOUR RESIDENCE PERMIT**

If you wish to remain in France after your residence permit runs out, you must apply for a renewal of your residence permit **between the 4th and 2nd month before your current permit expires.** 

Get in touch with your contact person in your host institution to prepare your application or contact science accueil

https://www.science-accueil.org/demande-science-accueil/

For further details on the different procedures and documents required: https://www.universite-paris-saclay. fr/en/vie-de-campus/accueil-des-publics-internationaux/ venir-luniversite-paris-saclay/visa-and-permits

• You have a 'Student' Residence Permit which is about to expire, and your situation has not changed: you can renew your 'Student' Residence Permit application on the <u>ANEF</u> platform. For information on the application procedure online, please see the <u>Campus France</u> tutorial.

• You have a 'Student' Residence Permit and wish to change your status (employment contract in France with hosting agreement): apply for an initial 'Passeport-Talent Chercheur' residence permit on <u>the</u> <u>ANEF platform</u>.

### - PLEASE NOTE -

It is not possible to return to Student status subsequently, unless you return to your country of residence and apply for a full visa

• You have a 'Passeport-Talent Chercheur' or a VLS-TS 'Passeport-Talent' (Long Stay Visa, valid as a residence permit) and your employment contract or stay (visiting researcher) is extended: Depending on your situation, a new hosting agreement (Cerfa) and a research residence agreement will have to be issued by your host laboratory or institution. You can then apply to renew your 'Passeport-Talent Chercheur' residence permit on the ANEF platform. See the dedicated tutorial.

### **STUDENT STATUS AND WORKING TIME**

With the student status, you can work a maximum of 60 % of the annual working time in the branch or profession concerned. If you want to undertake additional work, you must apply for a work permit (AT) before starting your activity. The application for a work permit can be made on the ANEF platform.

### At the end of your stay

• You are writing up your thesis and have a new employment contract (extension of your previous contract or new employer): you can reapply for a 'Passeport-Talent Chercheur' residence permit upon presentation of your new hosting contract.

• You are completing your PhD and no longer have an employment contract and wish to claim unemployment: please contact your Human Resources department to obtain your Attestation pôle emploi (employment certificate) on the last day of your contract and receive guidance on what to do next. You can either apply for an extension of your residence permit upon presentation of your declaration of registration with the Employment Centre, or apply for a RECE (job search/business creation) residence permit (https://www.service-public. fr/particuliers/vosdroits/F17319 ) or an APS (Temporary Residence Permit) if you come from a country that has an agreement on migration flows with France (https:// www.campusfrance.org/fr/l-autorisation-provisoire-desejour-ou-ap).

### – PLEASE NOTE ·

RECE and APS cards are valid for one year and cannot be renewed.

If you have any questions, please do not hesitate to get in touch with the main contact person in your laboratory or host institution. **Please see the 'Your contacts' section.** 

You can also contact the **Science Accueil association** to be guided through the process.

## **Useful information**

### How do I find out which prefecture I belong to?

It depends on where you are living. To find out, you can look on your *département's* website https://www.interieur.gouv.fr/Le-ministere/Prefectures

• To renew your receipt (15 days before it expires), report a change of address or marital status, follow the process

online: http://invite.contacts-demarches.interieur.gouv.fr/Etrangers

### • To pay tax on residence permits with a fiscal stamp

With some exceptions, every application for a visa or residence permit is subject to a fiscal stamp.

You can buy fiscal stamps at the tobacconist's (ask for an electronic fiscal stamp online for residence permits for foreigners/timbre fiscal électronique 'titre pour étrangers') or on the ANEF website or the French tax authority website. **Check the current rates.** 

### • You are coming with your family

See the dedicated page on the Université Paris-Saclay website:

https://www.universite-paris-saclay.fr/vie-de-campus/accueildes-publics-internationaux/demarches-administratives/visaet-titres-de-sejour/venir-avec-sa-famille

## Terminology

**ANEF:** Administration Numérique pour les Étrangers en France (Online Administration for Foreigners in France) (https://administration-etrangers-en-france. interieur.gouv.fr/particuliers/#/). Platform dedicated to the online application for residence permits. To date, this process only concerns student visas and residence permits.

'Attestation de décision favorable': temporary residence document issued after processing your application for a residence permit on the ANEF platform, which may take several weeks. This document allows you to stay regularly in France, to travel and, depending on your situation, to work.

'Attestation de prolongation d'instruction' (extension certificate): a document issued when the prefecture needs more time to process a file. It allows a foreigner to remain legally resident in France and warrants the retention of all rights available under the residence permit previously held.

**APS:** Autorisation Provisoire de Séjour (temporary residence permit)

'Attestation pôle emploi': a document issued by the Human Resources department of your employer, proving your status as an employee and stating the dates of your employment contract. It enables you to register on the list of jobseekers in France and to claim existing rights to unemployment benefits

**'Convention d'accueil':** official document issued by your host or employing institution. This document confirms your status as an academic, the purpose of your research and the dates of your stay in France. The agreement is equivalent to an authorisation to work in the region within the framework of your research. The 'convention d'accueil' (hosting agreement) is required to apply for a visa or 'Passeport-Talent Chercheur' residence permit. The original document must be kept by the researcher for the duration of their stay.

**'Convention de séjour de recherche' (research residence agreement):** a document which provides a framework for the residency of PhD students and researchers on a grant. It sets out the procedures regarding intellectual property and the declaration of risks of work-related accidents and illnesses. It also mentions the amount of funding required to host a PhD student or researcher as part of a research residency.

**RECE** = a 'Recherche d'emploi/création d'entreprise' (job search/business creation) residence permit **'Titre de séjour'** = official document confirming your right to reside in and, depending on your situation, to work in France. This plastified card is issued by the prefecture or sous-prefecture of your place of residence in France.

**VISA =** right of entry into France, issued by the French Embassy in your country of residence before you come to France.

VLS = 'Visa Long Séjour' (Long Stay Visa) VLS-TS = 'Visa Long Séjour valant Titre de Séjour' (Long Stay Visa serving as Residence Permit)

P 20

# Visa and residence permits

**Algerian nationals** 

## Planning your departure

### **PREPARING YOUR APPLICATION:**

To find out your specific requirements, log on to the Université Paris-Saclay 'Online Welcome Desk and receive your personalised guide to preparing for your stay in France. https://www.universite-paris-saclay.fr/en/ onlinewelcomedesk

• Official website for your visa application to France:

https://france-visas.gouv.fr

• Main requirements for you and your family:

https://www.service-public.fr/particuliers/vosdroits/N19804

### **SPECIFIC VISAS**

### researcher scientific visa

• You are a PhD student or a researcher and you have an employment contract in France OR you are a visiting researcher but remain employed by your home university.

• You are a PhD student with a grant enrolled in a higher education institution in France and have funding equal to or greater than the authorised minimum threshold of €1,690.00 per month.

• You are a researcher or a PhD student with a grant not enrolled in a higher education institution in France with funding equal to or above the minimum threshold €1,690.00 net per month. Your host institution will issue you with a hosting agreement (Cerfa) as well as a research residence agreement. The hosting agreement (Cerfa) will be presented when you apply for your researcher talent passport visa.

In all cases, your application for a visa "passport talent chercheur" must be submitted to the consular authorities in your country of origin on presentation of your hosting agreement issued by your host institution if it is accredited.

### Algerian residency certificate-Student

• You are a PhD student enrolled in a higher education institution with a grant below the minimum authorised threshold of €1,690.00 net per month.

• You are a PhD student on own resources

## Residence permit ('Student - mobility programme' or 'Researcher')

• You are a PhD student or researcher on a mobility programme in a member country of the European Union. You should contact your host establishment in France to find out whether you are exempt from the visa requirement. (see «Your contacts» sheet)

### Tourist and trainee visas

• They cannot be extended or changed to another type of visa. If you wish to extend your stay in France or start a thesis, you will have to return to your country of residence/origin to reapply for the appropriate type of visa.

### Please note:

The amount of funding allowed for a talent passport visa application is subject to change. Contact your employer to find out the minimum requirements allowed in order to be eligible to apply for a researcher talent passport visa. Please remember that you can check the monthly remuneration figure on the Légifrance website https://www.legifrance.gouv.fr/loda/id/JORFTEXT000033076467/

### - PLEASE NOTE ·

The amount of funding allowed for a talent passport visa application is subject to change. Contact your employer to find out the minimum requirements allowed in order to be eligible to apply for a researcher talent passport visa. Please remember that you can check the monthly remuneration figure on the Légifrance website

https://www.legifrance.gouv.fr/loda/id/ JORFTEXT000033076467/

### **Upon arrival**

• If you have a short-stay visa (less than 3 months): you do not have to take any further action.

• If you have a Long Stay visa (VLS) with a 'Student' status and a 'residence permit to apply for within two months' (carte de séjour à solliciter dans les deux mois) : as soon as you arrive in France, you must apply online for a 'Student' residence permit on the ANEF\* website https://administration-etrangers-en-france.interieur.gouv.fr/ See the Campus France tutorial

Keep your access codes to the platform somewhere safe. You will need them for any follow-up to your application and to renew your residence permit. Please note that at this stage it is not possible to alter a forgotten username on ANEF.

If you hold a 'Scientist-Researcher VLS' visa (Scientifique-Chercheur VLS): you must apply for an Algerian 'Scientist-Researcher VLS' residence permit within two months of your arrival on the <u>ANEF platform</u>. <u>See the</u> <u>dedicated tutorial</u>. You will receive a temporary residence document (*Attestation de décision favorable*) valid for 4 to 6 months while your application is being processed and your **residence permit** is being issued.

Caution, this permit is valid for 1 year and will have to be renewed every year.

### PLEASE NOTE -

A French mobile phone number is required by the prefecture for any residence permit application.

## **During your stay**

### **RENEWING YOUR RESIDENCE PERMIT**

If you wish to remain in France after your residence permit runs out, you must apply for renewal of your residence permit **between the 4th and 2nd month before your current permit expires**. Get in touch with your contact person in your host institution to prepare your application or contact science accueil https://www.science-accueil.org/ demande-science-accueil/ For further details on the different procedures and documents required: https://www.universiteparis-saclay.fr/vie-de-campus/accueil-des-publicsinternationaux/venir-luniversite-paris-saclay/visaet-titres-de-sejour

• You have an Algerian 'Student' Residence Permit which is about to expire, and your situation has not changed: you can renew your 'Student' Residence Permit application on the <u>ANEF</u> platform. For help on the online application, please see the <u>Campus France tutorial</u>

• You have an Algerian 'Student' Residence Permit and wish to change your status (employment contract signed in France with a hosting agreement): you can apply for a first Algerian residence permit as 'Scientist-Researcher' (*certificat de résidence algérien 'Scientifique-Chercheur*) on <u>the ANEF platform</u>.

### - PLEASE NOTE ·

It is not possible to return to Student status after that, unless you return to your country of residence and reapply for a full visa.

• You have an Algerian 'Scientist-Researcher' (*certificat de résidence algérien 'Scientifique-Chercheur*') residence permit or a 'Scientist-Researcher' VLS-TS visa and your employment contract or stay (visiting researcher or scholarship holder) is extended: a new hosting agreement will have to be issued by your host laboratory or institution. You can then apply to renew your residence permit and obtain a new 'scientific-researcher' Algerian residence certificate using the simplified procedures platform of the prefecture in your place of residence.

### **STUDENT STATUS AND WORKING TIME**

If you want to work, you must apply for a work permit (AT) before starting your activity. The application for a work permit can be made on the ANEF platform. Contact your employer to find out how to proceed.

## At the end of your stay

• You are writing up your thesis and have a new employment contract (extension of your previous contract or new employer): you can apply for a new 'Passeport-Talent Chercheur' residence permit upon presentation of your new hosting agreement.

• You are completing your PhD and no longer have an employment contract and wish claim unemployment benefits: please contact your Human Resources department to obtain your *Attestation pôle emploi* (employment certificate) onthe last day of your contract and receive guidance on what to do next. You can either apply for an extension of your residence permit upon presentation of your declaration of registration to the Employment Centre, or apply for a RECE (job search/business creation) residence permit (https:// www.service-public.fr/particuliers/vosdroits/F17319) or an APS (Temporary Residence Permit) if you come from a country that has signed an agreement on migration flows with France (https://www.campusfrance.org/fr/lautorisation-provisoire-de-sejour-ou-aps ).



### PLEASE NOTE -

RECE and APS cards are valid for one year and cannot be renewed.

If you have any questions, please do not hesitate to get in touch with your main contact person in your laboratory or host institution. **Please see the 'Your contacts' section** 

You can also contact the **Science Accueil association** to be guided through the process

## **Useful information**

#### How do I find out which Prefecture I belong to?

It depends on where you are living. To find out, you can look on your *département's* website

https://www.interieur.gouv.fr/Le-ministere/Prefectures

• To renew your receipt (15 days before it expires), report a change of address or marital status, follow the procedure online here:

http://invite.contacts-demarches.interieur.gouv.fr/Etrangers

### • To pay the tax on residence permits with a fiscal stamp With some exceptions, every application for a visa or residence permit is subject to a fiscal stamp.

You can buy fiscal stamps at the tobacconist's (ask for an electronic fiscal stamp for residence permits for foreigners/ timbre fiscal électronique 'titre pour étrangers') or online on the ANEF website or the French tax authority website. **Check the current rates.** 

### • You are coming with your family

Look at the dedicated page on the Université Paris-Saday website: https://www.universite-paris-saday.fr/vie-de-campus/accueil-des-publics-internationaux/demarches-administratives/visa-et-titres-de-sejour/venir-avec-sa-famille

## Terminology

**ANEF:** Administration Numérique pour les Étrangers en France (Online Administration for Foreigners in France) (https://administration-etrangers-en-france. interieur.gouv.fr/particuliers/#/). Platform dedicated to the online application for residence permits. To date, this process only concerns student visas and residence permits.

'Attestation de décision favorable': temporary residence document issued after processing your application for a residence permit on the ANEF platform, which may take several weeks. This document allows you to stay regularly in France, to travel and, depending on your situation, to work. 'Attestation de prolongation d'instruction'

(extension certificate): a document issued when the prefecture needs more time to process a file. It allows a foreigner to remain legally resident in France and warrants the retention of all rights available under the residence permit previously held.

**APS:** Autorisation Provisoire de Séjour (temporary residence permit)

'Attestation pôle emploi': a document issued by the Human Resources department of your employer, proving your status as an employee and stating the dates of your employment contract. It enables you to register on the list of jobseekers in France and to claim existing rights to unemployment benefits

**'Convention d'accueil':** official document issued by your host or employing institution. This document confirms your status as an academic, the purpose of your research and the dates of your stay in France. The agreement is equivalent to an authorisation to work in the region within the framework of your research. The 'convention d'accueil' (hosting agreement) is required to apply for a visa or 'Passeport-Talent Chercheur' residence permit. The original document must be kept by the researcher for the duration of their stay.

'Convention de séjour de recherche' (research residence agreement): a document which provides a framework for the residency of PhD students and researchers on a grant. It sets out the procedures regarding intellectual property and the declaration of risks of work-related accidents and illnesses. It also mentions the amount of funding required to host a PhD student or researcher as part of a research residency.

**RECE** = a 'Recherche d'emploi/création d'entreprise' (job search/business creation) residence permit **Resident permit** = official document confirming your right to reside in and, depending on your situation, to work in France. This plastified card is issued by the prefecture or sous-prefecture of your place of residence in France.

**VISA =** right of entry into France, issued by the French Embassy in your country of residence before you come to France.

VLS = 'Visa Long Séjour' (Long Stay Visa) VLS-TS = 'Visa Long Séjour valant Titre de Séjour' (Long Stay Visa serving as Residence Permit)

P 23

## Accommodation

The campuses of Université Paris-Saclay are mainly located south of Paris. Depending on your university department, component institution or associate institution your course may take place at Kremlin-Bicêtre, Sceaux, Orsay, Bures, Cachan, Évry, Versailles, Saint-Quentin-en-Yvelines or Vélizy-Villacoublay.

All these locations are on RER lines B, C or D, and about 30 to 50 minutes from Paris. Find out in advance where your course will take place and/or the location of your laboratory, as well as nearby transport options. See the 'Transportation' section.

# Planning your departure

Before you arrive in France, make sure you look for accommodation, even if it is just temporary.

Contact the appropriate department of your institution (**see Université Paris-Saclay accommodation page)** or check with your laboratory to see what accommodation is available.)

Check out **the Student accommodation map and the Université Paris-Saclay student accommodation map.** 

| ~ | I LOOK OUT   | 1/- |
|---|--|-----|
|   | Fake advertisements, exorbitant rents, listing<br>agencies, fees to be paid in advance, etc.<br>Housing scams are a reality. |     |

Be wary of low rents in Paris, you should expect to pay 400 euros for a room in a CROUS student residence and at least 800 euros for a studio in a private residence. Never send money online without signing a rental agreement and dealing directly with an organisation.

## Upon arrival

## HAVING A GUARANTOR & PLANNING FOR A SECURITY DEPOSIT

It is compulsory to have a guarantor to rent a flat in France. A guarantor is a person who will provide a financial guarantee for you, i.e. who undertakes to pay your rent if you can no longer afford to do so. If you do not have a guarantor, there are other options available:

• <u>Visale</u>, the 'Caution Locative Étudiante' (Student Rental Deposit) is a free state guarantee which allows students between 18 and 30 years of age without personal guarantors to access housing more easily.

Some landlords may ask you to pay a security deposit when you sign the lease. This sum corresponds to at least one month's rent excluding charges. It allows the landlord to cover any abnormal damage found during the inventory of fixtures on departure. The security deposit should be refunded to you in full or in part within 2 months of your departure.

• The **LOCA-PASS advance payment**, is a loan of up to €1,200 at 0% interest to finance the security deposit. It must be repaid within a maximum of 25 months. (Please note: a loan commits you. Check your ability to repay before committing yourself)

• If you are not eligible for VISALE or the owner of your accommodation does not recognise it, you can make use of <u>Garant Me</u>.

### **AVAILABLE ACCOMMODATION**

Find out what is available to students at Université Paris-Saclay on the CASA platform: https://casa.universite-paris-saclay.fr/fr/

For accommodation in university halls of residence, contact your institution to find out about your eligibility and the procedure to follow.

Several options are available in the private sector:

• **Renting via an estate agent.** You can look at the Se Loger websites, or Lodgis for Paris.

• Rent via dedicated student accommodation platforms: Studapart, Lokaviz

For cheaper rents, you could consider:

• **Shared accommodation** – look at the *appartager*, *roomlala*, *immojeune* or *La carte des colocs* sites.

 Accommodation in exchange for a service or intergenerational accommodation: <u>ensemble2générations, cohomly and le</u> <u>Pari Solidaire</u>

Contact one the following partner associations to get help in finding accommodation:

• <u>Science Accueil</u> – Centre Euraxess specialises in welcoming scientists to Paris-Saclay.

• Héberjeunes - Student accommodation association

In order to move in to your accommodation, you will need to present a certificate of housing insurance. See the 'Insurance' section

## FINANCIAL SUPPORT FOR ACCOMMODATION

Depending on your situation, you may be able to benefit from financial support for your accommodation:

• The APL, 'Aide Personnalisée au Logement' (Personal Housing Assistance) is based on family income and the amount of your rent. Contact the Caisse d'Allocations Familiales (Family Allowance Office) in your *département* of residence for more information: http://www.caf.fr

The ALS, 'Allocation Logement à caractère Social' (Social Housing Allowance), based on your income.
The ALF, 'Allocation de logement familiale' (Family Housing Allowance), based on your family situation.

### **RESIDENCE TAX**

If you are resident in France on 1 January, you are taxable at the address you live at on that date and may be subject to residence tax. See the **'Tax' section** 

### At the end of your stay

### **LEAVING YOUR ACCOMMODATION**

You must warn your landlord of your departure within the defined period of notice. The period of notice is of one month for furnished rented accommodation and three months for unfurnished rented accommodation. A lot of accommodation in the Paris region is located **in areas of high demand**, in which case the notice period is one month.

Before leaving your accommodation, you will have to carry out an inventory of fixtures. If this corresponds to the inventory of fixtures made when you moved in, the landlord will pay you back your security deposit within a maximum of two months.

For further information on the steps to follow, **look at the public service website** 

## Terminology

**'Bailleur':** A 'bailleur' (landlord) is a natural or legal person, usually the owner of a property, who rents it out.

**'Dépôt de garantie':** A security deposit, called 'caution' in French, is intended to pay for any future breaches by the tenant (unpaid rent or charges, unfinished repairs, etc.).

'Studio': a single room with a kitchenette

**'T2 or F2':** an apartment with two rooms (one bedroom, one living room)

'SdB': a bathroom (with a bath)

'Salle d'eau': a shower room (no bath)

'Appt.' : apartment

'RdC': Ground floor

P 25

**CC:** charges included. Charges are the costs to be added to the rent for the upkeep of the building and the services used by all its inhabitants (water, electricity, heating, cleaning of common areas, collection of rubbish, etc.)

# Healthcare

At the start of the academic year, we encourage you to take out private health insurance which will cover you for the first few months until you join the French social security system.

Once you have arrived and completed your enrolment at Université Paris-Saclay, you can apply for social security.

## Before departure / Upon arrival

### **APPLYING FOR HEALTH INSURANCE**

### You have an employment contract in France

PhD students and researchers holding a 'Passeport-Talent Chercheur' or 'Scientifique-Chercheur' visa must apply for health insurance with the CPAM in Paris (Caisse Primaire d'Assurance Maladie - national healthcare agency) in order to receive a social security number.

You should send <u>Form S1106</u> 'demande d'ouverture des droits à l'assurance maladie' (application for entitlement to health insurance) and supporting documents to the following address:

### Assurance Maladie SRI/Talents 75948 PARIS Cedex 19

*NB:* Remember to bring your birth certificate with you translated into French by a sworn translator as it will be required for registration.

Contact the Human Resources office:

In some cases, the employer will take care of the application.

• If you are accompanied by your spouse and/or children, depending on their situation, they can also be covered by your healthcare insurance.

## You are hosted within the framework of a research residence agreement.

You are a researcher or PhD student with a grant not registered with a higher education institution in France

• **Your stay is 6 months or more:** you are entitled to universal health insurance (PUMA) for residency with a qualifying period of 6 months

You must complete <u>form S1106</u> and return it to the health insurance office in your place of residence together with your hosting agreement.

**Please note:** you must take out private health insurance to cover the first three months of your stay,

• Your stay is less than 6 months: you must take out private health insurance to cover the whole period of your stay.

## You are a PhD student with a grant registered with a higher education institution in France:

• You are immediately entitled to universal health insurance (Puma), without any qualifying period, provided that you are legally resident

You must complete <u>form S1106</u> and return it to the health insurance office in your place of residence together with your hosting agreement.

In all cases, if you wish to include your children who are minors and present on French territory on your account, you must complete and return <u>form S3705</u> to the health insurance office in your place of residence.

Depending on your nationality, you can view information on how to apply for PUMA and the supporting documents to be provided via the dedicated website:

https://www.ameli.fr/assure/droits-demarches/principes/ protection-universelle-maladie

### You are a PhD student with student status You do not have an employment contract in France

• Non-salaried PhD students with student status are considered to be students by the CPAM. If you are registering for the first time at a French higher education institution, you can apply for healthcare insurance directly online at www.etudiant-etranger.ameli.fr

• You are a European student: before you arrive in France, you must apply for a European Health Insurance Card from your insurer in your home country.

If you are coming to study for a period of less than 3 months, you should be covered by your home country health insurance or by private insurance.

### **REIMBURSEMENT OF MEDICAL EXPENSES**

The CPAM will give you a provisional social security number. This entitles you to health insurance but you will have to pay medical fees in advance which will be subsequently reimbursed based on your medical records.

You will then be given a permanent social security number and a Carte Vitale (insurance card). You should then:

### • Nominate an attending practitioner (GP):

In France, in order to have access to specific care (except for gynaecology, ophthalmology, stomatology medicine and psychiatry for the under-25s) and to be reimbursed at a higher rate, you must have an attending practitioner. He/she is the first person you see to assess your health. He/she will ensure your medical follow-up. You can nominate your GP during your first consultation.

### Create your personal account

Activate your Ameli account at www.ameli.fr and fill in or update your personal details: postal address, bank details, attending practitioner.

• **Remember to update your Carte Vitale** regularly. This can be done in pharmacies on the terminals provided for this purpose.

### **TOP-UP HEALTH INSURANCE**

The health insurance scheme reimburses 70% of your health expenses if you consult your GP. To be reimbursed 100%, you must take out a top-up health insurance (also called *mutuelle*) which will reimburse the remaining 30%. To find supplementary health insurance companies, you can search directly on the internet and use an online comparative tool to get the ideal rate depending on your needs (dental, optical, etc.).

## **During your stay**

### MENTAL HEALTH

Moving to another country can be quite an emotional upheaval (isolation, unhappiness, homesickness, etc.) Do not hesitate to talk about it with others.

#### You are a PhD student

The various departments and member institutions of Université Paris-Saclay offer students free preventive counselling as part of preventative healthcare. Go through the medical centre at your school to make an appointment.

Free and anonymous services are also available in France:

• Nightline Saclay: +33 (0)01 85 40 20 10

Open 7 days a week from 9.00 pm to 2.30 am

A free listening, support and information line run by students trained in active listening for students.

• University counselling offices (BAPU - Bureaux d'aide psychologique universitaire)

BAPU consultations are 100% covered by social security organisations and can take place in English.

#### For further information:

https://www.soutien-etudiant.info/

#### • You are a researcher or lecturer (assistant professor)

Contact your employer's occupational health department. Your GP can also help you with this and refer you to specialists.

• **The Réassurance programme** by the Science Accueil association (Université Paris-Saclay partner) is aimed at foreign students and researchers who are struggling to fit in, are homesick or anxious.

### **USEFUL AND EMERGENCY CONTACTS**

### Health Insurance Contact Centre

Call 3646 to get information on your rights and procedures, ask a question about your file, report a change in your situation or check your reimbursements.

• **The Student Healthcare Service (SSE)**, the SSE welcomes students from Université Paris-Saclay member universities free of charge. The SSE team is there to help you complete your studies in the best physical, mental and social circumstances. L'équipe se compose de médecins, infirmières, psychologues, d'une diététicienne, d'un tabacologue, d'un chargé de mission en santé publique et d'une assistante de direction. **Contact:** sante-etudiants@universite-paris-saclay.fr

To find out who your contacts are in your department, constituent faculty or institute, go to the Université Paris-Saclay website and the <u>Médecine Préventive (Preventive</u> <u>Medicine)</u> page.

### Disability Department

If you have a temporary or permanent health problem, do not hesitate to contact the disability department of your institution. This department can help you benefit from extenuating circumstances for your studies or work, in complete confidentiality. Find all the contacts of the disability department and liaison officers for students and staff on the following page:

https://www.universite-paris-saclay.fr/vie-de-campus/ handicap/contacts-handicap

### Emergency numbers

Police: 17 Fire services: 18 Emergency medical services (Service d'aide médicale d'urgence - SAMU) 15

## Terminology

**CPAM:** Caisse Primaire d'Assurance Maladie (national healthcare agency). State organisation which manages health insurance rights in France **Ameli:** official website of the CPAM

**APASO:** Association pour la prévention, l'accueil, le soutien et l'orientation (Association for prevention, reception, support and guidance). - apaso.fr **AAF:** Association Addictions France (addictions-France. org)

**BAPU:** Bureaux d'aide psychologique universitaire (University psychology counselling offices) **PUMA:** Protection Universelle Maladie (universal health insurance)

**CPAM:** Caisse Primaire d'Assurance Maladie (primary health insurance fund). An organisation which manages health insurance rights in France **Délai de carence (qualifying period):** Period between the start of an entitlement and the payment of the corresponding benefits

## Public liability and housing insurance

## Planning your departure

## WHEN YOU ARRIVE IN FRANCE, YOU MUST TAKE OUT TWO TYPES OF INSURANCE:

• **Public liability insurance** (*assurance responsabilité civile*): guarantees the repair of damages that you may accidentally cause to others.

• **Housing insurance** (*assurance habitation*): enables you to be compensated by your insurance company in the event of a claim in your home

### ADVICE

Insurers offer both types of coverage within the same package. Well ahead of your departure, you can find out about home insurance policies which include a public liability clause.

Banks and student top-up insurance companies all offer these services. The amount of coverage may vary depending on the contract - for example the number of people, the amount of deductibles, limits and exclusions. Do not hesitate to ask your institution to find out if you can benefit from policies at special rates.

## Upon arrival

• **To move into your new accommodation,** you must provide the landlord with a certificate of housing insurance.

• In order to enroll at Université Paris-Saclay, public liability insurance will be required. You will not be able to complete your registration without it.

## At the end of your stay

At the end of your research contract, you may terminate your housing insurance contract and therefore your public liability insurance.

In order to do this, you must send a registered letter with acknowledgement of receipt to your insurer to inform them of your decision.

In this letter, you should include the relevant information for your file to be processed, such as your surname, first name, address and contract number as well as the length of the notice period provided for in the contract you signed and the date on which you wish to terminate the current contract.

<u>**Click here</u>** for more information on the conditions for terminating home insurance.</u>



## Telephone and internet

You will need to have a telephone number in France for administrative tasks related to your installation in France (bank account, accommodation, etc.). We strongly recommend you initiate this process as soon as possible.

## **Upon arrival**

### **MOBILE PHONE**

You may take out a monthly subscription or purchase prepaid cards, which are more expensive in the long run but less restrictive when you arrive.

### Duration of your contract

Remember to choose an option adapted to the duration of your stay with or without a subscription. Packages without a commitment allow you to break the contract at any point. They are therefore suitable for internationals who come to France for a short period. Packages with a commitment usually last between 12 and 24 months. The contract provides a phone at an attractive rate.

### • Cost

Standard offers generally range from  $\leq 15$  to  $\leq 40$  per month for the most comprehensive ones.

Most suppliers can provide alternative low-cost offers (from  $\in$ 3 to  $\in$ 12 per month) which are often sufficient for your needs.

### • Roaming charges within the EU

Calls, SMS and MMS are not overtaxed within the European Union. This also applies to internet data up to a certain limit which is defined by your original operator.

### Internet

There are many telephone operators which offer a complete package including internet access, a fixed telephone line and access to TV channels.

The average rate is between €20 and €50 per month.

Setting up an ADSL or optical fibre connection in your accommodation can take an average of 8 to 21 day.

## At the end of your stay

Remember to cancel your different subscriptions (internet, mobile phone, accommodation, bank account, transportation, etc.). Just one click on a website will be enough for some of these subscriptions. For others, a letter must be written and sent by registered mail with acknowledgement of receipt, possibly with supporting documentation (e.g. proof that you are moving abroad). Make sure you get the right information in advance to avoid additional costs.



## Banking

Opening a bank account in France will make banking operations easier. For instance, salary payments and healthcare reimbursements are only paid into French bank accounts.

You can choose between several banks, either traditional or online banks.

## Planning your departure

The most common banks in France are: la Société Générale, BNP Paribas, Crédit Agricole, Crédit Lyonnais, Caisse d'Épargne or a network of post offices if you opt for a bank account at the post office, La Banque Postale.

Before you leave, take a look at bank offers to compare them.

## Upon arrival

### **OPENING A BANK ACCOUNT**

You will need to provide valid identification and a proof of address. Some banks might request:

- A copy of your handwritten signature
- An initial payment into the account
- Your current bank account details or the contract
- Your last payslip (if not, the contract with information on your salary)
- A certificate of attendance at a higher education institution to be eligible for student offers

Banks may have special offers for students. Contact several banks to compare options.

## At the end of your stay

### **CLOSING YOUR ACCOUNT**

At the end of your stay, you will have to close your bank account. All you have to do is send a registered letter with acknowledgement of receipt. To download a sample letter <u>go</u> to the public service website.

In this letter, you must say that you wish to close your bank account and include the following information:

- Your surname and name
- The name of your bank branch (where your account is held)
- Your account details
- Details of your new bank account (if your account is still in credit and you wish to recover your balance)
- The date of the request
- Your signature

You will also have to return your means of payment (credit card and cheque book) to your bank when you close your account. However, we suggest that you contact your advisor to find out about any possible additional steps and the processing time. Please note that there are no costs associated with closing a bank account.

### - IMPORTANT ·

When you close your account, you should check that your balance is not in debit and that your direct debits and automatic payments have been transferred to your new bank account.

 $\mathbf{N}$ 

1/

# Schooling and childcare



### SCHOOLING IN FRANCE

The education system in France is organised in 4 main levels - nursery school, elementary school, secondary school ("collège & lycée") and higher education. The French school system includes three types of schools:

### Public / State institutions run by the government

Public/state schools are entirely free. The French education system has been based on the principle of secularism since the 19th century. Education is compulsory from the ages of 3 to 16.

For more information on the key principles of the French education system, **<u>click here</u>**.

### – PLEASE NOTE –

The family's place of residence determines the public institution in which the student will attend school. It is possible to apply for a special dispensation under certain conditions. It is advisable to take these steps as early as possible.

• Public/State schools under contract and subject to government control

## • Private non-contractual schools, subject to inspection by the government

Within the private schooling system, there are a variety of schools – for example, faith-based, bilingual, international, offering alternative teaching methods (Montessori or others).

To find out about all the educational institutions in your region, *département* or town, go to:

https://www.education.gouv.fr/annuaire

### **THE SCHOOL YEAR**

The school year beginning in September and finishes at the end of June/start of July. A standard school week runs Monday through Friday from 8.30 am to 11.30 am and from 1.30 pm to 4.30 pm. In some schools, children may attend school on Wednesday mornings. Outside school hours, childcare facilities are provided: morning and evening care, canteens (for lunch) and supervised study (after classes in primary schools).

There are 5 periods of holiday in the year. Metropolitan France is divided into 3 zones - A, B and C - which group together the different educational regions. The **calendar of the current school year** will give you the precise breakdown of the holiday periods.



### EDUCATION FOR NON-FRENCH SPEAKING CHILDREN

In order to provide the best possible welcome for children who do not speak French (known as 'allophones'), <u>educational units for newcomer</u> <u>allophone pupils</u> (UPE2A) have been set up. Through these units, pupils can be enrolled in a class corresponding to their age and level, while benefiting from additional teaching in French depending on their needs.

The child's level of proficiency in French is assessed upon arrival in order to organise a coaching programme.

## Upon arrival

### **ENROLLING YOUR CHILD IN SCHOOL**

To receive support regarding the enrollment of your child in school, you can contact the **CASNAV in your département.** 

Look at the public service pages for more information about enrolling **non-French speaking children in a nursery, primary or secondary school or at a college.** 

### **CHILDCARE OPTIONS**

If your child is too young to go to school, there are different options for children aged 2 months to 3 years.

To find a childcare facility, contact your town hall or check the **<u>dedicated site of the Caisse d'Allocations</u> <u>Familiales.</u>** 

### • Community childcare: public crèche, the microcrèche or the parental crèche

The cost of public crèches is calculated according to your income. Ask for information about fees when you register your child.

### Kindergartens

Kindergartens welcome children aged two to six. They are somewhere in between a crèche and a nursery school.

P 33

### A childminder or home-based childminder

Childminders have a professional qualification and look after children (a maximum of 4 children) in their own home or in 'childminder centres' (Maison d'assistantes maternelles - MAM).

For further information on home-based childcare and recruiting a professional, go to pajemploi.urssaf.fr

## EXTRA-CURRICULAR AND LEISURE ACTIVITIES FOR CHILDREN

### • The leisure centre: for children and teenagers

The leisure centre welcomes children during extracurricular periods (school holidays or a full day without school except at weekends) and school periods (morning or evening childcare before or after classes).

Specialist childcare staff offer leisure activities such as arts and crafts, indoor and outdoor games, cultural and sports activities, etc.

Contact your town hall to enrol your child at a leisure centre. A financial contribution will be requested. It is calculated according to the family income.

For further information on leisure centres, click here.

## Terminology

**CASNAV:** Academic centres for the education of newly arrived non-French speaking children and children from itinerant and travelling families

## Taxes

### **Upon arrival**

### **INCOME TAX**

### Tax retention

Income tax in France is levied at source. This means that an amount of tax is deducted each month from your pay. In this way, the payment is spread over twelve months.

You can check and change your tax rate on the www. impots.gouv.fr website 'votre espace particulier' (your individual account).

You need a **tax number** to access the site. If you do not have one, you can request one by completing **the CERFA N°2043-SD form**.

Your tax rate is based on the data entered in your tax return: income, dependents, deductible expenses, expenses eligible for tax credit, etc.

Neutral rate: This is a non-personalised rate which does not take into account the employee's family situation or other income. If you have just arrived in France, the neutral rate is applied by default.

Personalised rate: this rate takes into account your personal and family situation as well as your total income. This rate is calculated each year by the tax authorities on the basis of your last tax return.

Exemptions: you will not pay income tax if your net taxable income is below the exemption thresholds. In 2022, the exemption threshold for a single person without children is  $\leq$ 15,547 net taxable income.

### • Annual income tax return


## You must declare your income. This does not necessarily mean that you will have to pay tax.

In addition to tax retention, you must declare your income over the previous year, each spring. For example, between April and June 2024, you will declare your income for 2023. This declaration is used to adjust your tax retention rate.

The first declaration can be made online, as long as you have a French tax number. You can then complete it online the following years. The **tax return form is CERFA n°2042**. It can be downloaded from the impots.gouv.fr website.

You should report your annual net taxable income on the CERFA n°2042 form. You will find this information on your last payslip of the year.

For reference, the amount of tax for a single person without children is about 1 month's salary (unless exempted).



If there is an international agreement between your country and France, you may be exempt from tax. Remember to report this when you file your tax return: https://www.impots.gouv.fr/portail/les- conventionsinternationales

The tax centre to which you report depends on where you live.

**Find the address of your centre here,** in particular for sending the forms in paper format.

### • Further information:

• Contact the person in charge of welcoming international researchers for additional advice in your institution (please see the 'your contact persons' section).

• Tax Department of non-residents employees:

https://www.impots.gouv.fr/portail/international
• Contact the tax authorities:

https://www.impots.gouv.fr/portail/contacts

• The Science Accueil (Centre Euraxess) association can help you declare your income for you and your family: https://www.science-accueil.org/

### **RESIDENCE TAX**

As of January 1 2023, residence tax will be abolished. No tenant or property owner will pay residence tax on their primary place of residence.

## At the end of your stay

At the end of your stay, go to your 'espace particulier' on the www.impots.gouv.fr website and update it with your change of address.

You should remember to declare the income you received over your last year in France the year following your departure.

# Check list - what to pack

When you arrive in France, you will need to present various documents when dealing with the authorities. You will find a list of the essential documents below. Make sure you have the original copy of your documents (for all family members if applicable). We suggest you photocopy all these documents and keep a digital version as well (scan).

### — PLEASE NOTE —

Some documents must be 'apostilled' or 'authenticated' before your departure and translated. **Click for more information** 

### **OFFICIAL DOCUMENTS**

- Your passport
- Your visa (if applicable)
- Your birth certificate (original and sworn translation into French)
- Your marriage certificate (if applicable)
- Proof of income (employment contract) or proof of funding
- Proof of income for the previous year (payslips, tax forms)

### DOCUMENTS REGARDING YOUR STUDY PERIOD OR RESEARCH STAY

- □ The acceptance certificate from your higher education
- institution or research organisation
- Language certificate(s) (French, English, etc.)
- Travel agreement if applicable
- Your qualifications
- PhD: academic transcripts for the last two years

### **MOVING IN**

- Your printed accommodation certificate
- Documents required to move in
- Your driving licence (if applicable)

The list and contact details of your contacts in France in paper format


### **INSURANCE AND HEALTH**

- ☐ Your health and vaccination records
- □ If you are undergoing medical treatment: your prescription (original and French translation from your doctor)
- □ If you are registered for social security in a European
- country: your European Health Insurance Card

☐ If you are from Quebec: your SE401Q102bis or SE401Q106 form

### EQUIPMENT

Power adapters



# Budget and cost of living

Living in the Paris Region is quite expensive. We suggest you calculate your budget in advance so that you know what to expect when you arrive in France.

### Planning your departure

### A FEW KEY POINTS

- Fees for one year of a PhD course: €380
- CVEC Student and Campus Life Contribution: €95 (2022-2023 price)

• Rent for a 20sq.m flat/apartment in Paris/Paris Region (Ile-de-France): about €800 a month

- Health insurance membership: At least €30
- Fiscal stamp to validate your residence permit: €50 to €250
- French bank account charges: €0 to €50 a year
- Basic equipment (sheets, duvet, towels, kitchen utensils, etc.)  $\in 100$

• Cup of coffee: about €4 in Paris, about €2.50 in the Paris area. Prices shown on restaurant menus include service in France. Do not feel forced to leave a tip

- Sports centre membership: €30 to €50 a month
- Haircut: between €20 and €40 for a woman's cut, €15 to €25 for a man's cut
- Cinema ticket: €8 to €12

### **OUR TOP TIP**

For cultural outings, there are discounts for students and under-26. National museums are free every first Sunday of the month.

### Upon arrival

### **PLAN FOR INITIAL EXPENSES**

You will need to have some cash at hand for your initial expenses. You can use it to pay for transport once you arrive in Paris, for example. For cash withdrawals, ATMs are available at the airports.

If you need to change money, we advise you do it at your bank in your country of residence. It is more cost-effective to change currency by ordering it in advance.

During your journey, you will find bureaux de change at airports and international stations.

During your first months in France, you will have to:

 Pay the security deposit in advance (equivalent to one month's rent - this deposit will be returned to you upon departure if the accommodation is left in a good condition)
 Pay one to three months' rent in advance if you are

• Pay one to three months' rent in advance if you are renting private accommodation

• Pay for home insurance (compulsory)

• Pay estate agency fees, if applicable (about one month's rent)

 $\bullet$  If you stay longer than three months, pay a tax to validate your visa

## Transportation

### Planning your departure

### **GETTING TO FRANCE**

### Arriving by train

Main train lines arrive in Paris at Gare d'Austerlitz, Gare de Bercy, Gare de l'Est, Gare de Lyon, Gare Montparnasse, Gare du Nord and Gare Saint-Lazare.

To buy tickets, go to **the SNCF**, website the national French national railway company.

### • Arriving by plane

There are two international airports in Paris:

### Paris-Charles-de-Gaulle Airport (CDG)

This airport is located in the north-east of the city. It has three terminals (T1, T2, T3). To get from one terminal to another, you can take the free CDGVAL automatic metro. To get to Paris, you can:

• take RER B. One of the cheapest ways to travel between the airport and Paris and its suburbs. Travelling from Paris Gare du Nord to Roissy - GDG is approximately 35-40 minutes.

A single ticket is about  $\in$ 11.40. The Navigo pass can be used on this route.

• take the bus: Roissybus operates between Paris (Opéra) and Charles-de-Gaulle airport. All terminals are served. The ticket is €11.50 and the Navigo pass is accepted. For further information and to buy tickets, go to the **Paris aéroports** website.

### **Orly International Airport**

This airport is located south of Paris and has four terminals, Orly 1, 2, 3 and 4. To get to Paris, you can:

 $\ensuremath{\cdot}$  Take the Orlyval shuttle as far as Antony train station, then RER B

• Take the bus: Orlybus is an express bus route which links Orly to Denfert-Rochereau (in Paris). There are buses approximately every 10 to 20 minutes for a journey time of approximately 35 minutes.

A ticket costs €11.20 in 2023 and the Navigo pass is accepted. For further information and to buy tickets, go to the **Paris aéroports** website.

### **Upon arrival**

### **TRAVELLING AROUND THE PARIS REGION**

### Metro, RER and buses

The Paris Region is divided into 5 zones. Zone 1 corresponds to Paris, and zones 2, 3, 4, and 5 to the outskirts. **See the map** 

To help plan your journeys, consult the **<u>Vianavigo</u>** website or the **<u>City Mapper</u>** app.

For further information Navigo liberté + single tickets, **go to the RATP website for further information on.** 



### There are two types of subscriptions:

### Imagine'R pass

For students under 26 years of age for all zones 1 to 5. Current 2023 prices: €365.00 + €8 booking fee (12 month subscription).

### • Navigo pass

Available by the week or year. Examples of current 2023 prices: Zones 1 to 5: €30 per week or €84.10 per month

You can take out a subscription online for the Navigo and Imagine'R cards on the **Navigo website.** 

### • By bike

• Vélib

Self-service bikes have become an essential means of transport in Paris. To find out more, **visit the velib' website.** 

•Zoov

The start-up Zoov has introduced 500 electric bikes and around forty stations south of Paris. **Download the app** to find an available bike and the cost of your journey.

### **TRAVELLING IN FRANCE**

### • By train

The French railway network is extensive. TGV (Train Grande Vitesse) trains allow you to cover long distances in a short time. Intercity trains are national lines which are not high speed, so the cost of a journey is cheaper. Finally, TER (Transport Express Régional) trains are regional trains and buses.

Many discount cards exist, as well as low-cost TGV tickets called

'Ouigo'

Find out more on the SNCF website

### TRANSPORT IN THE PARIS-SACLAY URBAN AREA

Several buses serve communities in the Paris-Saclay urban area, depending on whether you are on the Saclay 'plateau' or in the 'valley'.

• **The Saclay 'plateau':** several buses link the Saclay plateau to the surrounding communities and the Orsay 'valley' campus: bus 9, bus 7, bus 14, bus 11 and bus 91.06

• **The Orsay 'valley' campus:** buses 6 and 7 will take you to the 'Plateau d'Orsay'

### **DRIVING LICENCE**

• Driving licences issued by a member state of the European Economic Area (EEE - Etat de l'Espace Economique Européen)

You can drive in France with your European licence as long as it is valid.

### • Driving licences issued by a country outside the European Economic Area (EEE - Etat de l'Espace Economique Européen)

You can drive with your licence for a short stay (less than 185 days) or for 1 year from the time you acquired your place of residence.

To continue driving in France after this period:

• if your country has an agreement with France, you must exchange your licence for a French driving licence. This exchange is free and can be done online at https://permisdeconduire.ants.gouv.fr/

• If your licence is not exchangeable, you must take the French driving test

Further information is available on the **French authorities official website** 

### At the end of your stay

### CANCELLING OR SUSPENDING YOUR ANNUAL NAVIGO SUBSCRIPTION

You can cancel your Navigo subscription whenever you want:

- online from your personal Navigo account
- upon presentation of your Navigo Annual pass in a sales office
- by registered letter with acknowledgement of receipt addressed to the Agence Navigo Annuel.

If you are away for a specific period, you can also **suspend your Navigo subscription.** 

### Terminology

**TER:** train express régional (regional express train) **TGV:** train grande vitesse (high-speed train) **RER:** The RER are suburban trains which connect the city of Paris with the surrounding suburbs. The 5 different lines are lines A, B, C, D and E.

# Integration in France and at Université Paris-Saclay

The best way to feel at home in France is to learn the language.

## Learning French

### **HOW TO LEARN FRENCH ONLINE**

### • DELTA

DELTA is a platform for students which offers online resources to help you learn French. You may decide to work on your own or to be coached by a teacher via a Q&A game and "web forms". To access the web forms, all you need to have is an email account in one of the constituent faculties and institutes, component institutions or associate institutions or to be invited to attend French as a Foreign Language (FLE – Français Langue Etrangère) classes by an academic.

To access the tools and other online spaces designed to help you improve your level in French, understand life in France through its culture, and learn how to live and work in an academic environment in France, go to **<u>Ressources</u> Langues et cultures** 

### • MOOC : study in France

To get to know the French higher education system, culture in France and your academic environment, you can attend the Study in France MOOC: **French intermediate course B1-B2.** 

• **QIOZ** is a website sponsored by the Paris Region. It is free of charge for all the inhabitants of the Paris Region.

• **Duolingo** is a mobile app which helps you learn vocabulary in French (or in another language).

### ATTENDING FRENCHASA FOREIGN LANGUAGE (FLE) CLASSES

Contact the **<u>services of your institution</u>** to find out about available FLE classes

### • Paris-Saclay Language Centre (CLM - Centre de Langues Mutualisé)

Hosted in the Eiffel building at CentraleSupélec, the CLM is dedicated to language learning.

It also hosts a resource centre open to all, equipped with computers, documentation, books, and newspapers in a variety of languages. Throughout the year, it organises linguistic, cultural and artistic events.

Address: Bâtiment Eiffel, 8-10 rue Joliot-Curie, 91190 Gifsur-Yvette

For more information on learning French as a Foreign Language, click here

If you depend on the Faculty of Sciences, **go to this page** 

Science Accueil

See "Settling in locally"

### Settling in at Université Paris-Saclay

### The Buddy Programme

International PhD students who have recently arrived in France can benefit from this international mentoring programme. Register **here** to be put in touch with a local PhD student who will become your mentor to help you with administrative procedures and settle in your new environment.

### PhD students and Postdoc associations

These associations aim to welcome and represent PhD students, to streamline contact between PhD students and the various institutions (universities, government, institutions in charge of doctoral studies), and they help students during their doctorate degree and for their occupational integration.

### • You hold a Marie Sklodowska Curie scholarship

Join the community of the <u>**Curies of Saclay**</u> which brings together UPSaclay PhD students and Postdocs to boost their integration in France.

Click here for more information and <u>the list of all the</u> students associations of Université Paris-Saclay

### **Settling in locally**

### Accueil des villes françaises Bures-Gif-Orsay

Accueil des villes françaises (AVF) Bures-Gif-Orsay is an association that aims to help French and internationals, who have just arrived in the Essonne *département*, alone or with their families, to settle in. Various events take place throughout the year (evenings out in Paris, dancing, dinners, cinema, museums, walks, cycling, reading, cooking sessions, conversations in French, German and Spanish, etc.). AVF also provides a service for newcomers that will help you find practical solutions for settling in: **Service Nouvel Arrivant S.N.A.** 

### Science Accueil

Université Paris-Saclay has a partnership with Science Accueil, which offers a variety of services to help PhD students and researchers get settled in France:

French as a Foreign Language classes (all levels): https://www.science- accueil.org/apprendre-le-francais/ *Réassurance programme* to help you if you are finding it difficult to adapt to your new environment: https://www.science-accueil.org/programmes/

Visits and cultural programme:

https://www.science-accueil.org/visites-evenements/

### ACADEMIC CALENDAR AND BANK HOLIDAYS IN FRANCE

### Bank holidays

France has a number of public holidays. These holidays may be taken off work, or worked and remunerated. France has 11 public holidays. The dates for 2023 / 2024 are:

| 2023   |                       |
|--|-----------------------|
| New Year's Day                                   | Sunday 1 January      |
| Easter Monday                                    | Monday 10 April       |
| Labour Day                                       | Monday 1 May          |
| Victoire de 1945 (V-Day)                         | Monday 8 May          |
| Ascension Day                                    | Thursday 18 May       |
| Pentecost  | Monday 29 May         |
| Fête nationale (National<br>Day or Bastille Day) | Friday 14 July        |
| Assumption Day                                   | Tuesday 15 August     |
| All Saints' Day.                                 | Wednesday 1 November  |
| Armistice Day                                    | Saturday 11 November  |
| Christmas Day                                    | Monday 25 December    |
| 2024   |                       |
| New Year's Day                                   | Monday 1 January      |
| Easter   | Saturday 31 March     |
| Easter Monday                                    | Monday 1 April        |
| Labour Day                                       | Wednesday 1 May       |
| National Holiday (1945)                          | Wednesday 8 May       |
| Ascension Day                                    | Thursday 9 May        |
| Pentecost  | Monday 20 May         |
| Fête nationale (National<br>Day or Bastille Day) | Sunday 14 July        |
| Assumption Day                                   | Wednesday 15 August   |
| All Saints' Day.                                 | Friday 1 November     |
| Armistice Day                                    | Monday 11 November    |
| Christmas Day                                    | Wednesday 25 december |

You must ask your laboratory or your institution when they are closed (for example: Christmas, summer holidays).

### Summer

Summer holidays usually take place in July and August. Most administrations and companies are closed in August, and many employees have summer holidays then. Make sure you plan the procedures you need to complete if you arrive in France at that time.

### **UNDERSTANDING FRENCH CULTURE**

Beyond procedures and administration, understanding a new environment can be difficult: a new language, new communication modes, new habits... To go further and learn more about French culture, go to **<u>"comprendre la culture française".</u>** 

### Terminology

**FLE :** French as a foreign language (Français Langue Etrangère)

# Tourism, culture and sport

Paris is just 30 km from Université Paris-Saclay and is one of the most beautiful cities in the world and one of the most visited. Below you will find useful websites places to visit and

websites, places to visit and some practical information.

### Visiting Paris

### Useful websites

The official website of the Paris Region http://www.visitparisregion.com/ The official website of the Tourist and Conventions Office https://www.parisinfo.com/ (multilingual site) The most important things to do and see in Paris by Time Out https://www.timeout.fr/paris Paris cultural programme http://quefaire.paris.fr/ Télérama official site http://www.telerama.fr/ Sortir A Paris https://www.sortiraparis.com/ (bilingual site)

### • 10 top places to visit in Paris

Louvre Museum https://www.louvre.fr/ Arc de Triomphe http://www.paris-arc-de-triomphe.fr/ Grand Palais https://www.grandpalais.fr/ Notre Dame de Paris Cathedral http://www.notredamedeparis.fr/ Musée d'Orsay http://www.musee-orsay.fr/ The Eiffel Tower https://www.toureiffel.paris/fr Sacré Cœur http://www.sacre-coeur-montmartre.com/ Pompidou Centre https://www.centrepompidou.fr/ Universcience http://www.universcience.fr/fr/accueil/ Paris Zoological Park https://www.parczoologiquedeparis.fr/

### Science Accueil

This partner association of Université Paris-Saclay also offers several cultural visits. There is a nominal charge for these visits. Please see the **list of cultural activities.** 

### On the Paris-Saclay campus

The Paris-Saclay campus also offers a wide range of events, visits and walks. To be updated about all the events organised by Université Paris-Saclay:

• **Sign up for the <u>Diagonale Paris-Saclay newsletter</u> to be informed about the latest cultural, arts, science and community news at Université Paris-Saclay.** 

• Look at the Université Paris-Saclay <u>Agenda</u> which brings together all the events in the area covering a wide range of themes: sports, culture, leisure, conferences, etc.

### **SUAPS**

Whether you are a student or a staff member of Université Paris-Saclay, the **SUAPS is the place to go for sports**. The SUAPS offers activities to relax, keep fit both physically and mentally, challenge yourself, and meet new people.

**76** sports, as well as creative and personal development activities, are offered on the portal, which is also available to staff and students from the universities of Évry Val-d'Essonne and Versailles Saint-Quentin-en-Yvelines, as well as CentraleSupélec and ENS Paris-Saclay.

**Everything can be done online**: registration, potential payment, **downloading the membership card on a smartphone**.

# Student sports associations

Student associations in each of the associate institutions, constituent faculties and institutes and component institutions of Université Paris-Saclay offer a sports service and several sports associations. When you are on campus, do not hesitate to ask about possible activities throughout the year.

Find the list of all <u>Université Paris-Saclay student</u> associations on our website.

P 44

### Terminology

**SUAPS:** Service Universitaire des Activités Physiques et Sportives (University Department of Physical and Sports Activities)

## Essential mobile apps

#### TRANSPORT

**Citymapper:** to find the best journey for all means of transport **RATP:** to follow the live status of RATP public transport (particularly RER A and B lines which serve Paris and the Saclay area) **Waze:** the best collaborative GPS **Maps:** provision of offline maps **Blablacar:** leading car-pooling website

**SNCF Connect:** the easy way to book train and bus tickets online

### TRANSLATION

**VoiceTra, MicrosoftTranslator, Duolingo:** for learning French (or another language)

#### **WORK TOOLS**

**Trello:** an excellent project management tool **Evernote:** for efficient note-taking **CamScanner:** to take pictures of a document or even a whiteboard and scan them

**Timetable:** a digital diary to organise your time and which automatically switches the phone to silent mode during lectures **Affluences:** real-time knowledge of occupancy rates and waiting times in the main university libraries

Zoom / Skype / Microsoft Teams: Video conferencing tools

#### **HEALTHCARE**

**Ameli:** the essential health insurance app **CAF:** a direct link to the 'Caisse d'Allocations Familiales' **Doctolib:** to make an appointment with a doctor or other health specialists

#### FOOD

**TooGoodToGo, Phénix**: these apps enable unsold goods at very low prices

**FrigoMagic:** track the contents of your fridge and the expiry dates. Receive a warning when you are close to the date limit and suggestions for recipes

**Shoppylist:** create a shopping list efficiently **Prixing:** find discounts near you, a compare prices on your shopping list and store your loyalty cards

#### **CULTURE/PRESS**

**KipUp:** voucher for students to read the most important newspapers and magazines for free (15 free titles in pdf) **Pocket:** save articles and videos from the web to view them offline

#### **LEISURE/OUTINGS**

Flips: allows students to meet around different recreational, artistic or sporting activities according to their interests MisterGoodBeer: the 20 least expensive bars nearby Graaly: create and participate in free escape games Balumpa: geolocated app to know in real time most of the events taking place around you

**Spotify:** listen to music everywhere

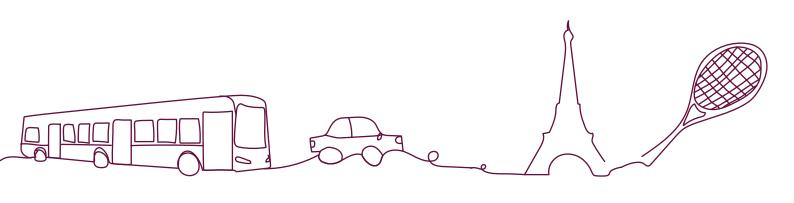
**PetitBambou:** the essential app for meditation (useful in crowded buses and underground trains!)


#### **PAY/BUDGET**

**Bpeek:** an app which offers to pay you in exchange for tasks to be carry out in places near you, such as supermarkets, pharmacies or even from your home

**MobEye:** another app offering you paid tasks completing surveys in shops

**Bsit:** if you are willing and motivated to babysit in your area **CornerJob:** to find out about jobs near your student hall of residence **Job Today:** to find a temp job in a restaurant near where you live **Expense Manager:** an app which allows you to manage your expenses and track your spending by category





-

universite-paris-saclay.fr

